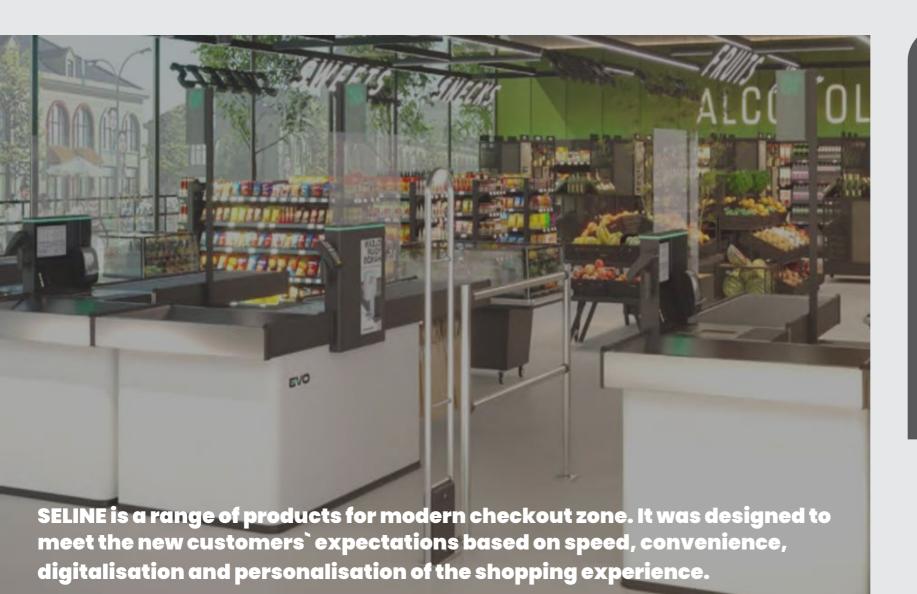


# **SELINE**CHECKOUT ZONE



SPEED AND CONVENIENCE OF SERVICE FOR YOUR EFFICIENT STORE

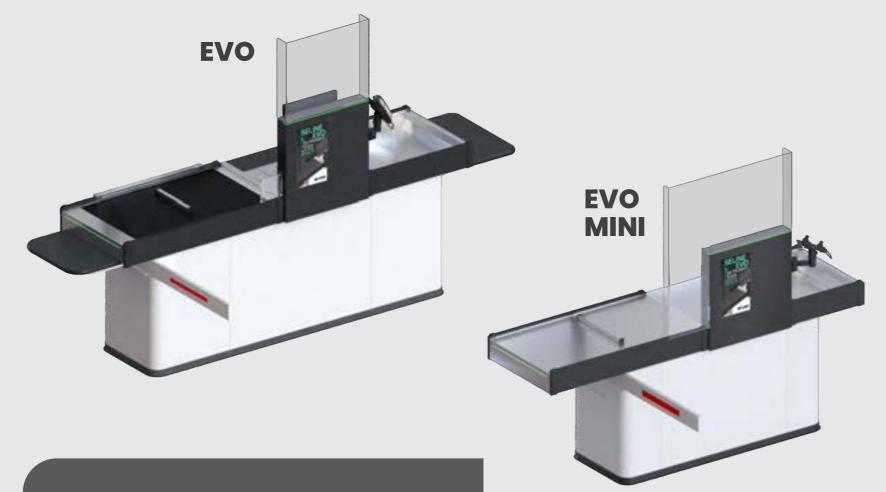




Modern shoppers are becoming more experience-oriented and want the payment process to run smoothly and quickly.

This factor led to some major changes in the image of physical stores, especially their checkout zones.



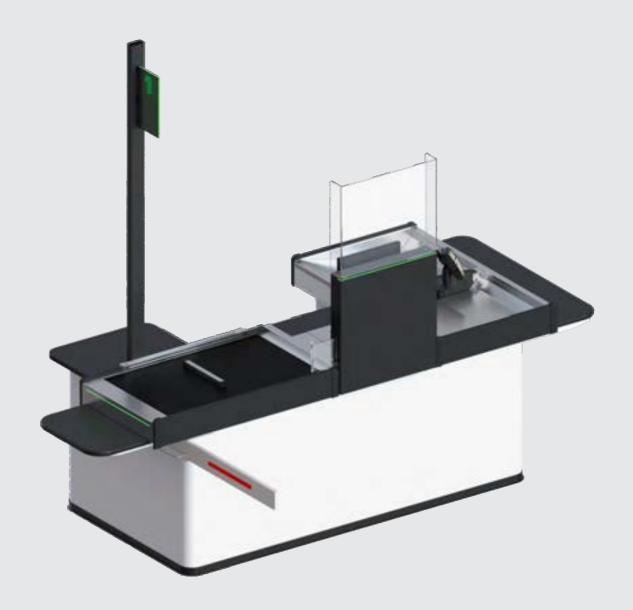


**EVO checkout counters** are designed to meet the diverse needs of various retail formats

EVO EXPRESS

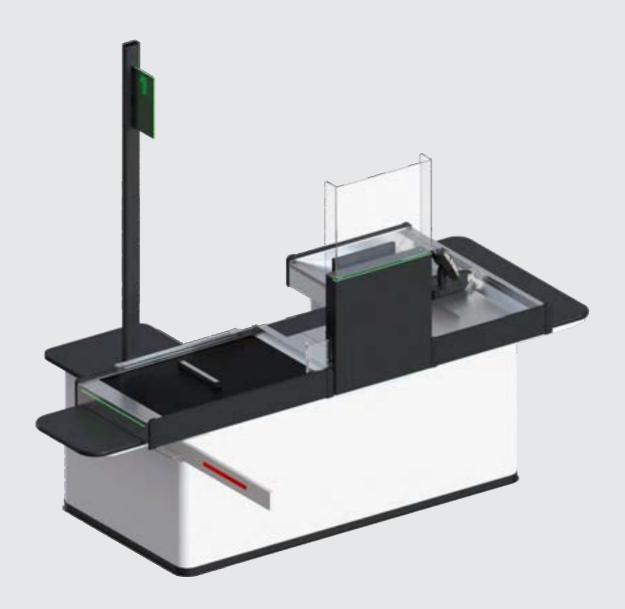


The modularity of EVO counters allows customizing the layout and design to match every store's unique style and functional requirements









# **EVO SELINE: Type ONE**

- Checkout counter with a wide basin and cashier`s desk
- The format of stores from supermarkets to hypermarkets





# **EVO SELINE: Type TWO**

- Checkout counter with a narrow basin and cashier's desk
- The format of stores from convenience stores to supermarkets





# **EVO SELINE: Type THREE**

- Checkout counter with a wide basin
- The format of stores from supermarkets to hypermarkets and even Cash&Carry

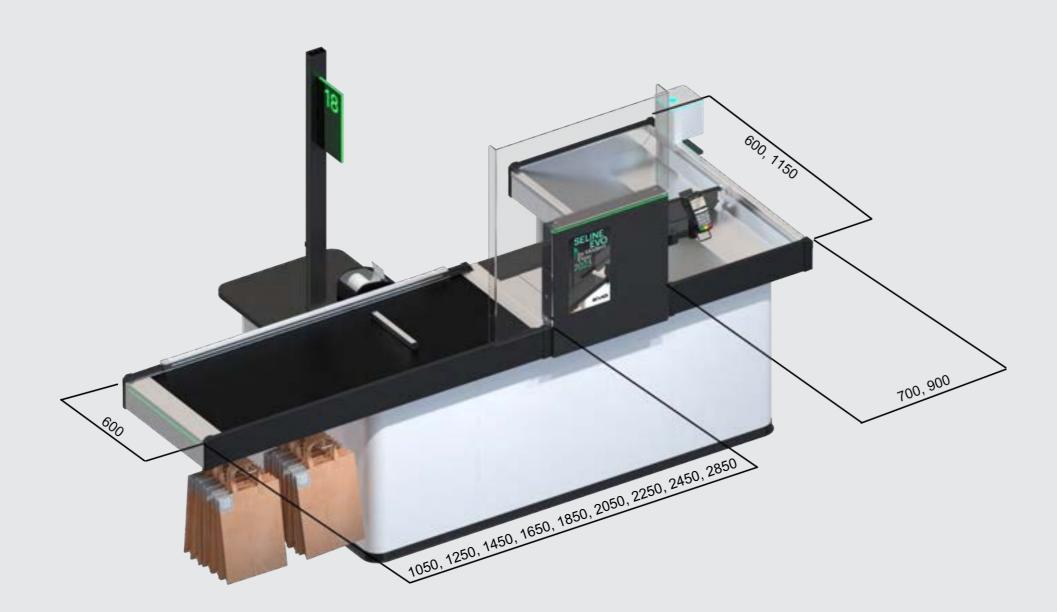




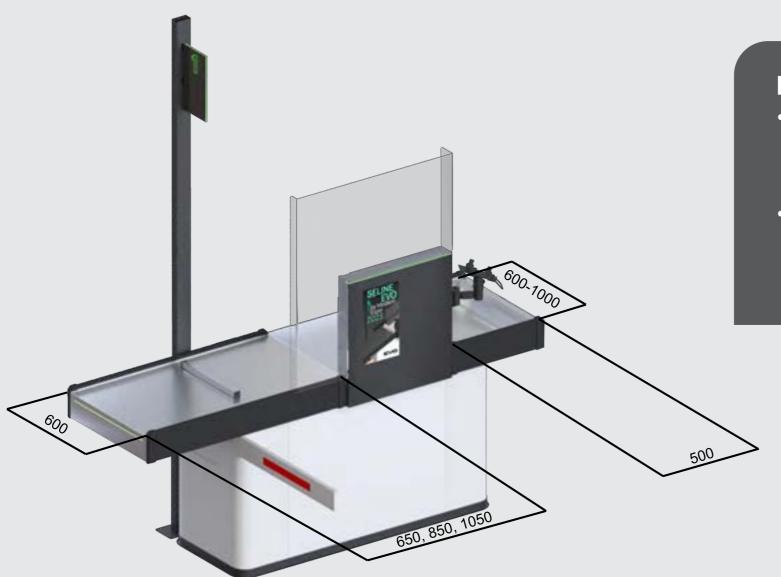
# **EVO SELINE: Type FOUR**

- Checkout counter with a narrow basin
- The format of stores from convenience stores to supermarkets and even Cash&Carry









## **EVO MINI**

- The smallest model from a range, with a static conveyor
- The format of stores from covenience stores to supermrkets and DIY





### **EVO EXPRESS**

- Universal checkout module
- The format of stores from convenience stores and petrol stations to additional checkout zone in supermarkets and hypermarkets





MODULAR DESIGN



UNIVERSAL LEFT-RIGHT



DAMAGE RESISTANT PROFILE



LED INDICATION



PROMO SCREEN



ACRYLIC BARRIER







MATERIAL FLEXI PVC



**DAMAGE RESISTANT** 



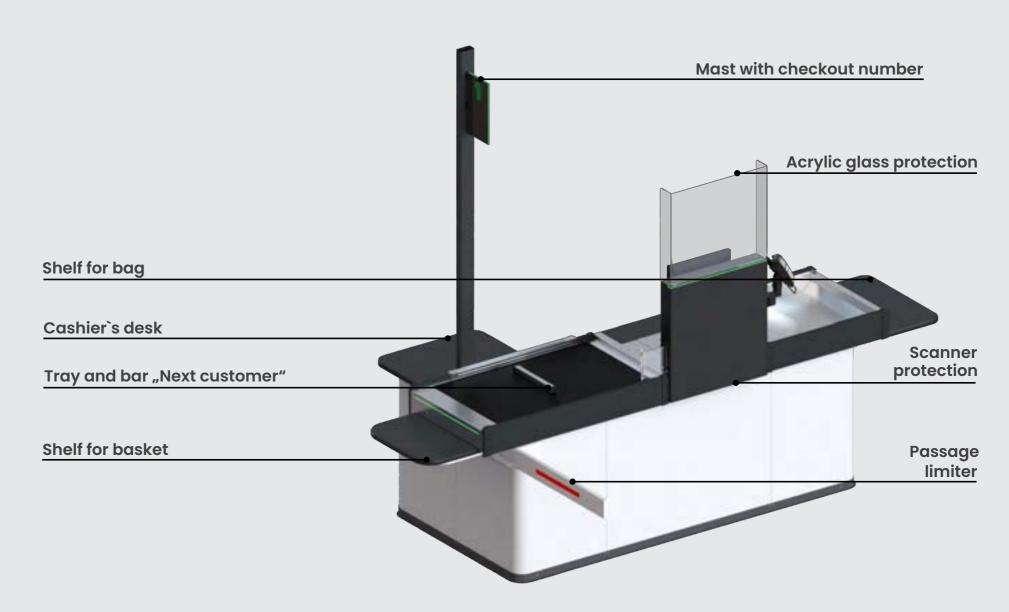
**SCRATCH RESISTANT** 



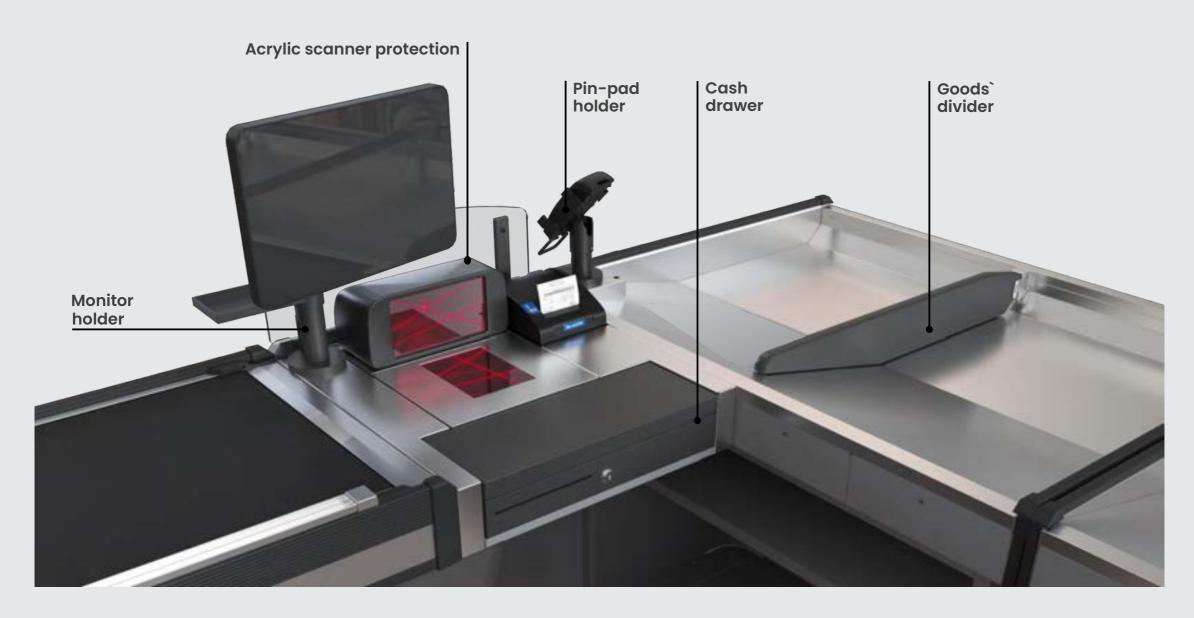
**MATTE SURFACE** 



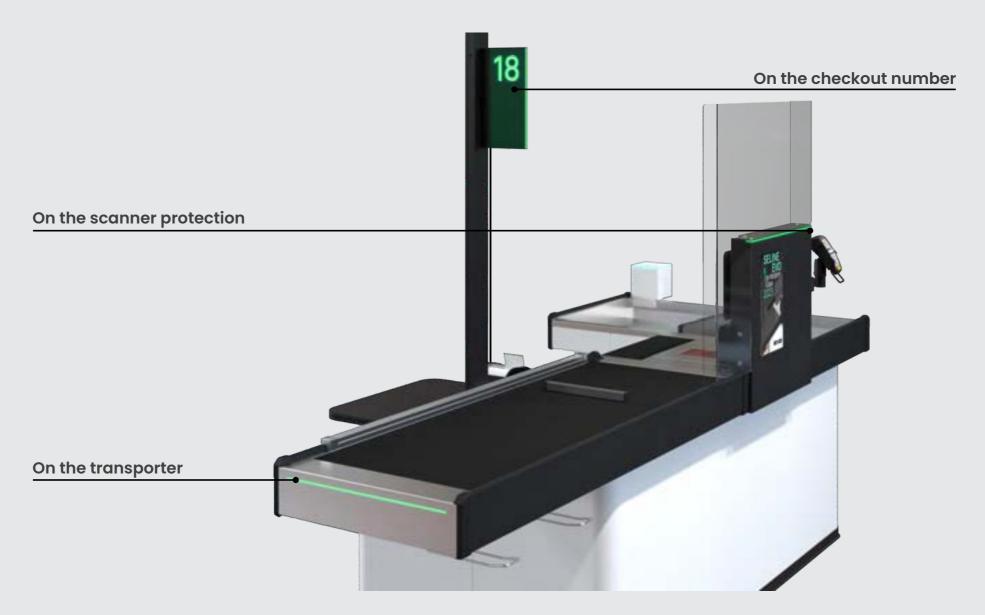














with ROTO selfcheckout, which can work in traditional or self-service mode.

All that is needed is to change the device orientation by 180° with a light movement.





#### **SCENARIO OF WORK WITH ROTO**

1




The cashier serves customers in the traditional mode at the EVO + ROTO checkout

2



The number of visitors of the store is decreasing

3



The cashier rotates **ROTO** to
SELF-SERVICE mode

4



Customers use
ROTO in the
SELF-SERVICE mode

5



The cashier fills the shelves with goods





















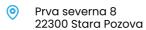








#### Serbia



+381 22 2155 701

info.rs@wsl-refrigeration.com

#### Slovenia / BIH / Montenegro

- Sneberska cesta 111B1260 Ljubljana-Polje
- **\( \sigma \)** +386 1 244 08 00
- info.si@wsl-refrigeration.com

#### Croatia

- Zagrebačka cesta 23310000 Zagreb
- +385 1 3882 668
- info.hr@wsl-refrigeration.com